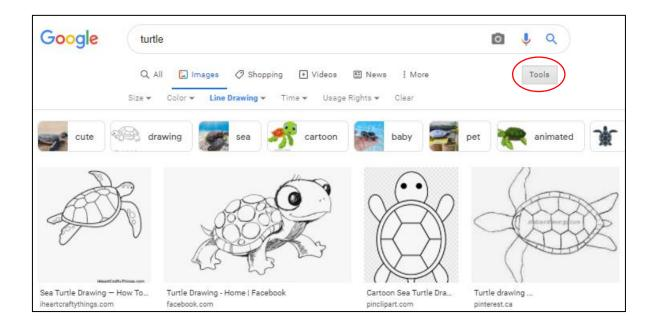
# Design Activity - Pewter Casting Pendant/Charm/Fob

## Planning

The <u>careful planning</u> of projects is not only required before they are undertaken, but is simply just a smart way to go about things.

## Planning

**Inspiration** for design can come from many places. If you find you are struggling to come up with good practical ideas, try searching the internet. Google images is a great place to look. As simple designs are best to start with, try setting the image search to 'clip art' (under tools > type) to reduce the complexity of the image results, also try 'line drawing'.



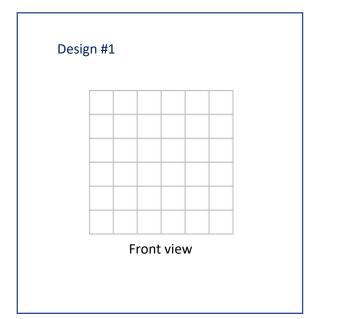
#### **Design Considerations**


- Level of skill/experience keep it simple, at least until you've made one!
- Will your design translate well into a 3D, negative, mold?
- Will you need to have a hole to hang it from? Where will this go?

Task

In this activity you will be asked to generate <u>3 quality designs</u> that you would like to cast in pewter. The grid blocks below measure 1.5" x 1.5" and are divided into ¼" squares. These are to be used for size reference when completing your designs.







#### Oops, I made a mistake...

